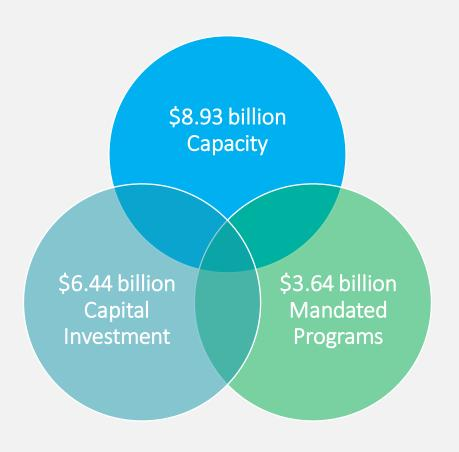








The FY2020 – 2024 Capital Plan



FY 2015-2019 Capital Plan: \$15.9 billion FY 2020-2024 Capital Plan: \$19.01 billion

\$19.01 billion

Increase of \$3.11 billion

SCA Citywide Highlights



Nearly \$7.8 billion for over 57,000 new seats to reduce overcrowding



\$750 million to make 50% of elementary school buildings partially or fully accessible and 1/3 of all buildings fully accessible



\$284 million for electrical work to support air conditioning in all classrooms by 2021



\$589 million in support of the 3-K and Pre-K for All initiatives



\$751 million for technology enhancements



\$84 million included to improve ventilation



Capacity Projects

New Capacity (57,000 seats): \$7.8 billion

3-K & Pre-K Education: \$589 million

Replacement Program: \$217 million

Class Size Reduction: \$150 million

Capacity to remove TCUs: \$180 million






District 30 Seat Need Proposed Number of Seats – 3,060

Number of				
Project/Building Name	Seats	Sub-district		
	Not Sited			
PROJECT #3*	1000	ASTORIA/STEINWAY		
PROJECT #4	476	LONG ISLAND CITY/RAVENSWOOD		
TOTAL	1,476			
* Design Only				

Project/Building Name	Number of Seats	Sub-district	Location	Anticipated Occupancy Date
		Sited		
P.S. @ PARCEL C	572	LONG ISLAND CITY/RAVENSWOOD	1-50 54TH AVENUE	SEP-24
P.S.85 ANNEX	476	ASTORIA/STEINWAY	23-35 29TH STREET	SEP-24
I.S. @ 44-59 45TH AVENUE	536	LONG ISLAND CITY/RAVENSWOOD	44-59 45TH AVENUE	SEP-26
TOTAL	1,584			

P.S. 398

69-01 34th Avenue | Occupancy: September 2019 | Seats: 476





P.S. 2 Addition

75-10 21 Avenue | Occupancy: September 2021 | Seats: 180



P.S. 375

1-35 57th Avenue | Occupancy: September 2021 | Seats: 612



I.S. 429

47-10 Barnett Avenue | Occupancy: September 2023 | Seats: 725



P.S. 341

1-50 54th Avenue | Occupancy: September 2024 | Seats: 572



14




Capital Investment Projects

SCA handles major capital improvements in existing buildings, designs, and builds new schools.

DOE's Division for School Facilities (DSF)is responsible for day-to-day maintenance and repair of school buildings.

This includes custodial engineers in each school, plant managers, facility directors, and DSF central staff.

Our agencies are separate but work closely together to maintain NYC schools.



How does something become a capital project in the SCA's Five Year Capital Plan?

There are several routes including:

Building Condition Assessment Survey (BCAS):


SCA assesses every school in the city in a yearly Building Condition Assessment Survey (BCAS). BCAS reports for every school building are available on the DOE's website on each school's individual page.

- Problem Reported to the DOE Division for School Facilities and Emergency Issues
 - Funding from Elected Officials
 - City-wide Initiatives

Capital Investment

FY2020 - FY2024 Five Year Capital Plan Capital Investment & Mandated Projects 2020-2023

	# of	Allocated/Obligated
Program Category	Projects	Total (in Millions)
Auditorium Upgrade	1	\$624,894
Boiler Conversion	1	\$4,983,147
Climate Control	1	\$2,280,915
Domestic Piping	2	\$625,900
Electrical Systems	11	\$2,223,288
Exterior Masonry	3	\$7,471,159
Flood Elimination	5	\$5,041,045
Heating Plant Upgrade	2	\$3,329,404
Low-Voltage Electrical System	1	\$2,811,272
Parapets	4	\$7,126,351
Roofs	2	\$4,571,622
School Safety	7	\$811,796
Toilets - Students	2	\$267,207
Ventilation	1	\$10,683
Windows	1	\$8,064,853
Total:	44	\$50,243,541



Capital Improvement Program





P.S. 151 | TCU Removal & Playground Redevelopment

Capital Improvement Program



P.S. 69 | Chimney, Gym Floor

Capital Improvement Program



P.S. 222 | Interior Rooftop Playground





Resolution A Projects


FY20 Reso A Projects: 65 Reso A Projects funded

for \$9,015,903

Reso A Allocated Projects from FY2015 to Current: 414 Reso A projects funded for \$48 Million

Major Highlights: (Data as of 11/30/2020)

Category	Count	Obligated Total
Auditorium	16	\$4,693,012
Electrical	3	\$391,483
Library	2	\$546,933
Playgrounds	10	\$7,283,198
Science Labs	20	\$5,537,628
Technology	318	\$21,841,315
TOTAL:	369	\$40,293,569

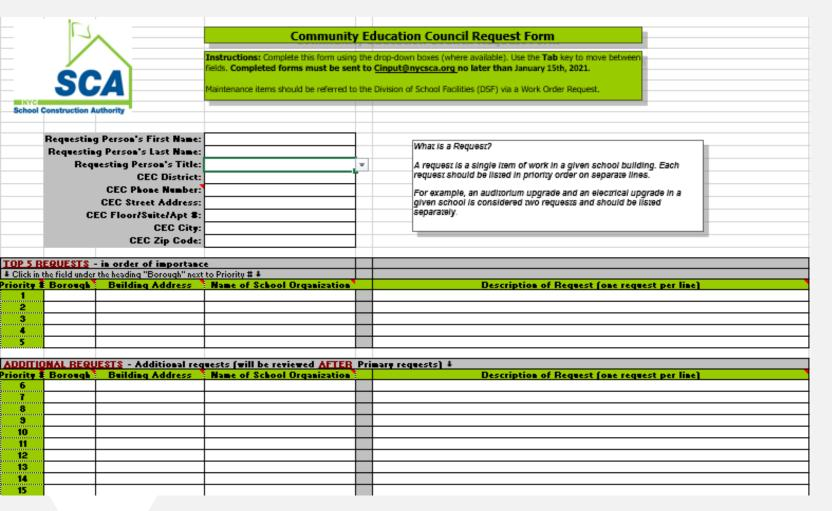


Resolution A Projects



Technology

CEC Building Comment Form





The Community Education Council (CEC) Request Form is a tool designed for CECs to submit requests to improve and maintain existing and new school structures within the New York City Department Of Education school system. Please submit all requests by January 15, 2021. Requests will not be accepted directly from individual schools. Any request from schools will be forwarded to the appropriate CEC for review and prioritization.



Thank You!

External Affairs Manager

Benjamin Goodman (718) 472-8026 bgoodman@nycsca.org]

Chief Project Officer

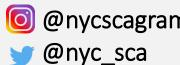
Joseph Scalisi 718-472-8603 jscalisi@nycsca.org Reso A Sr. Management Specialist

Bianca Almedina 718-472-8373 balmedina@nycsca.org Borough: Bronx, Queens

NYC Open Data

Open Data is free public data published by New York City agencies and other partners. Sign up for the NYC Open Data mailing list to learn about training opportunities and upcoming events.

https://opendata.cityofnewyork.us/



@nycscagram Sites@nycsca.org www.nycsca.org

